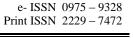
International Journal of Phytopharmacology

Journal homepage: www.onlineijp.com





ANTI-NOCICEPTIVE, ANTI INFLAMMATORY AND ANTIARTHRITIC ACTIVITY OF *MARSDENIA TENACISSIMA STEM* EXTRACT

Bharath kumar M¹*, Rohini A¹, Laxmi Suma Palivela², Samatha Y²

*¹Department of Clinical research, Basavatarakam Indo American Cancer Hospital & Research Institute, Banjara hills, Hyderabad, A,P., India.

²Department of Pharmacology, Sri Sai Jyothi College of Pharmacy, Gandipet, Hyderabad, A.P., India.

ABSTRACT

The main purpose of the present investigation is to evaluate anti-nociceptive, anti inflammatory and antiarthritic activity of *Marsdenia tenacissima* stem extract in Wistar albino rats. Analgesic activity was studied in rats using hot plate and acetic acid models. The anti inflammatory activity of *Marsdenia tenacissima* ethanolic extract (MTEE) was evaluated by using carrageenan induced paw edema and cotton pellet induced granuloma methods. While its anti arthritic activity was investigated by using freud's adjuvant induced arthritis model. The both doses of MTEE was found to produce significant analgesic activity. The MTEE suppressed the development of paw edema induced by carrageenan in rats and cotton pellet granuloma weight was significantly reduced in animals. The arthritic animals treated with MTEE significantly reduced the arthritic edema in a dose dependant manner .The results of the present study demonstrates that analgesic, anti inflammatory and antiarthritic activity of *Marsdenia tenacissima* stem extract in experimental animal models.

Key words: *Marsdenia tenacissima*, Anti Inflammatory, Antiarthritic, Anti-Nociceptive, Carrageenan Induced Paw Edema, Cotton Pellet Granuloma, Freud's Adjuvant Induced Arthritis.

INTRODUCTION

Inflammation is a body defense mechanism to harmful stimuli, Although it is a beneficial response, prolonged inflammation can be lead to many disease states like vascular changes, myopathies, atheroscelorosis and rheumatoid arthritis (Cotran et al., 1998). Arthritis is auto immune disorder affects the an chronic musculoskeletal system and leads to significant pain, inflammation, joint destruction, and functional decline. Arthritis is the leading cause of disability and second most frequently reported chronic condition in the united states (Yelin E et al., 2004, Benson V et al., 1995). Unfortunately conventional or synthetic drugs used in the treatment of arthritis are inadequate and sometimes

Corresponding Author

Bharath kumar M Email: bharat8887@gmail.com can have serious side effects (Becker, Michael A,2005). Hence, the research for ideal drugs still continues and has been extended to herbal drugs . Heral medicines are in great demand in the developed as well as developing countries for primary health care because of their wide biological and medicinal activities, higher safety margins and lesser costs (Agus ZS *et al.*, 1971). *Marsdenia tenacissima* (Asclepiadaceae) *commonly called* as Rajmahal Hemp, Devils tongue or Bush banana is one such medicinal plant possesses several pharmacological properties, where, few are already reported and few are yet to be investigated.

It is a large twining shrub possess characters such as a creeper; exudes milky juice or latex; possesses strong fibers (Vaidya B, 1982). It mainly found in the Himalayas from Kumaon to Assam up to an altitude of 1500 m. and extending southwards to the Deccan Peninsula. The medicinal values of the plant and its parts indicate that it isuseful in abdominal pain due to worms, in fever, heart diseases, skin diseases etc. Commonly the plant is used primarily as an appetizer, in vomiting, indigestion, colic pain, fever etc (Khare CP, 2003).

To best of our knowledge, no other biochemical investigations had been carried out on anti-nociceptive, anti inflammatory and antiarthritic activity of *Marsdenia tenacissima* stem extract. Hence the present study was designed to investigate its activities in experimental animal models.

MATERIAL AND METHODS Plant Material

The stems of the plant were collected in the month of March, 2013 from Kuber impex limited M.P. The plant was identified and authenticated. A herbarium specimen of the plant was preserved in the department of Pharmacognosy of our institute for further reference.

Preparation of Extracts

The stems of the plant were shade dried, powdered mechanically and subjected to soxhlet extraction successively with ethanol. After extraction the filtrate was concentrated on a rotary evaporator under vacuum at 20°c till a residual mass was obtained. Ten grams of the dried extract was triturated with 9 ml of vehicle. Vehicle was then added gradually until the final concentration of the extract was 10%.

From the literature review, it was found that the active constituents (alkaloids, glycosides, carbohydrates and phyto sterols) present in the *Marsdenia tenacissima* are soluble in ethanol . Hence, the present study used ethanolic extract.

Experimental Animals

Healthy Wistar albino rats at 8 weeks of age were purchased from Ghosh Enterprises, Kolkata. They were housed in a room, maintained at approximately 25 ± 2 °c, the photo period was 12 hrs light and 12hrs dark cycle. For feeding, the rodent laboratory diet used which is supplied from Ryan biotechnology Pvt ltd. Hyderabad. The study was performed following approval from Institutional Animal Ethical Committee (IAEC) of Talla Padmavathi College of Pharmacy, Warangal. (1505/PO/a/11/CPCSEA). Ethical norms were strictly followed during all experimental procedures.

Acute Toxicity Studies

Acute toxicity studies for ethanolic extract of *Marsdenia tenacissima* stem was determined as per the OECD guideline no.423 (acute toxic class method). Studies were carried out, using groups of three Wistar albino rats; by administering doses of 50-2000 mg/kg body weight, p.o., and the control group received normal saline, and observed all the animals closely for 24 hrs for any mortality (OECD, 2001).

Anti nociceptive activity

Hot plate method

This model was used to evaluate the central analgesic activity of MTEE.

The rats were divided into four groups, each containing six animals.

Group I: The animals of this group served as control received 0.1ml normal saline p.o.

Group II: The animals received extract of *Marsdenia tenacissima* 100mg/kg.

Group III: The animals received extract of *Marsdenia tenacissima* 200mg/kg.

Group IV: The animals received pentazocin 10mg/kg.

The temperature of the hot plate was maintained at $55 \pm 0.5^{\circ}$ C. 30 min after drug administration the reaction time of each rat was recorded at 0, 30, 60, 90, and 120 min with a cut-off time of 30 sec.

Acetic acid induced writhing test

This test compound and model was used to evaluate the peripheral analgesic activity of MTEE. Animals were dosed with the test and reference compounds (diclofenac sodium 50mg/kg p.o) prior to the experiment. The writhing was induced by intraperitoneal injection of acetic acid (0.2 ml of 0.6 %). Extension of hind limbs and contraction of abdominal musculature is considered as writhing response. The number of writhes were counted within a span of 30 minutes (Collier HO *et al.*, 1968).

Carrageenan induced paw edema

All animals were treated with extract and reference drug (Indomethacin 10 mg/kg) before the administration of carrageenan. Acute inflammation in rats was induced according to Winter *et al*; 1962. A suspension of 0.1ml of 1% Carrageenan was injected into the sub plantar region of the left hind paw of each rat. The hind paw volume was measured after carragenan injection at 0 and 3 hrs by using plethysmometer (Kavimani, S *et al.*, 1996).

Anti inflammatory activity

Cotton pellet induced granuloma method

Sub acute Inflammation was induced according to Meier *et al.*, 1950, by implanting sterilized cotton pellet granuloma in rats. Under ether anesthesia sterilized cotton pellets weighing 10 ± 1 mg were implanted near each axilla through subcutaneous incision. The animals were given MTEE and indomethacin for 7 consecutive days. On the 8th day animals were sacrificed by cervical dislocation and the pellets were carefully removed. Weight of the granuloma were calculated and compared with control.

Antiarthritic activity

413

Freud's adjuvant induced arthritis

Anti inflammatory activity of MTEE has been studied in chronic inflammation by freud's adjuvant previously described by Newbound *et al.*, 1963, Arthritis was induced with 0.1 ml of Complete Freund's adjuvant injected into the subplantar region of the right hand paw. Drugs were administered to animals for 13 days. Volume of the paw was measured on alternate days till the duration of the experiment .percent change in the paw volume was calculated in comparison to the untreated control group. Aspirin (100mg/kg) was used as positive standard for comparison and authentication of the experiment.

Statistical analysis

The data are presented as mean \pm SEM and analyzed by one- way ANOVA.

RESULTS

Acute toxicity

It was observed that MTEE was lethal to the rats at 2000mg/kg dose. Toxicity signs such as Tremors, behavioral changes, sedation and mortality were observed at 2000mg/kg. Hence 100mg/kg and 200mg/kg taken as effective dose for further study.

Analgesic Activity

Hot Plate method

The reaction time following the oral administration of different doses of MTEE. is presented in table 1. It produced a significant increase in the mean reaction time throughout the observation period, compared to the control. At the dose of 200mg/kg body weight p.o showed a significant increase in the mean response time whih is closer to that of standard

pentazocin.

Acetic Acid Induced Writhing Test

The MTEE (100, 200 mg/kg) dose significantly and dependently reduced the number of abdominal constriction induced by a solution of acetic acid 1%. But *Marsdenia tenacissima* at a dose of 200mg/kg shown maximum inhibition of 80.91%, which is closer to that of standard Diclofenac sodium.

Anti inflammatory activity Carrageenan-Induced Paw Edema

In the carrageenan-induced oedema test, the difference in the paw volume and percentage inhibition of oedema by the ethanolic extract of *Marsdenia tenacissia* are shown in Table 3. The hind paw volume was measured after carragenan injection at 0 and 3 hrs. MTEE at the two doses (100mg/kg, 200mg/kg) used in the study significanty inhibited the carrageenan induced paw edema .At 100mg/kg dose there is 66% inhibition and at 200 mg/kg there was 70% inhibition was observed.

Cotton Pellet Granuloma

The result shows that the extract at dose of 100 mg/kg and 200 mg/kg has significant protection in the cotton pellet induced granuloma in a dose dependant manner. The higher dose of the extract (200 mg/kg) exhibited inhibition of inflammation close to the inhibitory effect of indomethacin.

Antiarthritic activity

Freud's adjuvant induced arthritis

Marsdenia tenacissima when tested against this chronic model of arthritis, showed marked inhibition in the injected paw swelling in a dose dependent manner. There were significant reductions in arthritic indices.

 Table 1. Analgesic activity of MTEE by Eddy's hot plate method

Group Treatment Response time (MEAN ± S		Response time (MEAN ± S.E.M.)
I Normal saline 2.78 ± 0.21		2.78 ± 0.2107
II	Marsdenia tenacissima 100mg/kg.	6.33 ± 0.3128
III	Marsdenia tenacissima 200mg/kg.	10.89 ± 0.3144
IV	Pentazocin 10mg/kg	12.76 ± 0.3456

One- way Analysis of Variance ANOVA: p value found to be 0.0001 is considered extremely significant. The data were expressed as mean \pm S.E.M.; Tukey Kramer multiple comparison test: ***p<0.001, **p <0.01 (Extracts vs. control)

Table 2. A	Analgesic	activity of	MTEE	by Ace	etic acid	induced	writhing

Group	Treatment	No of wriths (Mean ± SEM)	% Protection
Ι	Normal saline	40 ± 9.10	0
II	Marsdenia tenacissima 100mg/kg.	15.4±3.84	58.64
III	Marsdenia tenacissima 200mg/kg.	6.4± 1.34**	80.91
IV	Diclofenac 50mg/kg	4.0 ± 2.0**	90.12

One- way Analysis of Variance ANOVA followed by Dunnett's test. The data is expressed as mean \pm SEM. * p \ge 0.05 * p \le 0.01 as compared to control.

Group	Treatment	Difference in paw volume at 3h (ml)	% inhibition of oedema
Ι	Normal saline	0.70	-
II	Marsdenia tenacissima 100mg/kg.	0.30±0.10**	66.6
III	Marsdenia tenacissima 200mg/kg.	0.25±0.03**	70.0
IV	Indomethacin 10mg/kg	0.23±0.05	78.3

Table 3. Effect of MTEE on carrageenan induced paw oedema

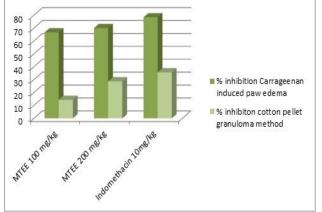
Values are the mean \pm s.d, n =6, **p \leq 0.01 compared to control group .(Student's *t*-test)

Table 4. Effect of MTEE on cotton pellet induced granuloma method

Group	Treatment	Increase in the weight of pellet (mg)	Inhibition (%)
Ι	Normal saline	$0.18{\pm}0.01$	-
II	Marsdenia tenacissima 100mg/kg.	0.16±0.02	14.3
III	Marsdenia tenacissima 200mg/kg.	$0.14{\pm}0.01$	28.6
IV	Indomethacin 10mg/kg	0.13±0.01	35.7

Each weight value is the mean \pm SEM of 5 rats.**P* <0.05.***P* <0.01, compared with control (Student's *t*-test).

carrageenan induced paw oedema & cotton pellet induced granuloma method



Graph 1. Anti inflammatory activity of MTEE on Graph 2. Anti arthritic activity of MTEE in freud's adjuvant induced arthritis

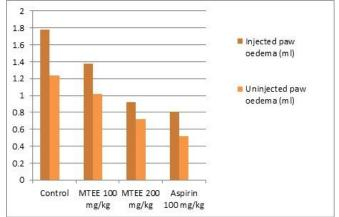


Figure 1. Marsdenia tenacissima



DISCUSSION

The present study demonstrates the analgesic, anti inflammatory and anti arthritic effects of Marsdenia tenacissim. The antinociceptive activity of the MTEE was investigated for both central and peripheral analgesic

properties. The central analgesic effect was tested by using hot plate method, where as the peripheral analgesic effect was tested by acetic acid-induced writing in rats. Based on our observations, MTEE possesses antinociceptive activity against chemically and thermally induced nociception.

Carrageenan-induced edema model used as an experimental animal model for acute inflammation and is believed to be biphasic. the first phase is attributed to the release of histamine, serotonin and kinin and the second phase is related to the release of prostaglandin and bradykinins (Gupta M *et al.*, 2006,. Antônio M.A *et al.*, 1998). Since the extract significantly inhibited paw edema induced by carrageenan in the second phase, this finding suggests a possible inhibition of cyclooxygenase synthesis by the extract .

The cotton pellet granuloma method has been widely employed to evaluate the transudative, exudative, and proliferative components of chronic inflammation, because the dried weight of the pellets correlates well with the amount of granulomatous tissue (Swingle K.F *et al.*, 1972). The extract exhibited dose dependant action,

suggesting that lesser doses are less effective in reducing leucocytes migration into areas of inflammation, since granuloma formation is due to leukocyte accumulation.

Mycobacterium induced arthritis in rats show many similarities with human arthritis (Katz L, Piliero SJ, 1969). *Marsdenia tenacissima* when tested against this chronic model of arthritis, showed marked inhibition in the injected paw swelling in a dose dependent manner.

CONCLUSION

The present study reveals that analgesic, anti inflammatory and anti arthritic effects of *Marsdenia tenacissima* extract in experimental animal models. Further work is needed in this regard to determine the exact chemical constituent (s) and mechanism (s) of action of the constituent.

REFERENCES

- Agus ZS, Goldberg M. Role of antidiuretic hormone in the abnormal water diuresis of anterior hypopituitarism in man. *J Clin Invest*, 50, 1971, 1478-1489.
- Anonymous 1. The Wealth of India: A dictionary of Indian Raw Materials and Industrial Products, CSIR: New Delhi, 6, 1988, 204.
- Antônio MA, Souza Brito ARM. Oral anti-inflammatory and anti-ulcerogenic activities of a hydroalcoholic extract and partitioned fractions of *Turnera ulmifolia* (Turneraceae). *Journal of Ethnopharmacology*, 61(3), 1998, 215–228.
- Becker, Michael A. Arthritis and Allied Conditions: A textbook of Rheumatology edition Lippincot Williams & Wilkins. 2005, 2303–2339.
- Benson V & Marano, M. Current Estimates from the National Health Interview Survey, 1995. Vital & Health Statistics, 10, 1998, 1-428.
- Collier HO, Dinneen LC, Johnson CA, Schneider C. The abdominal constriction response and its suppression by analgesic drugs in themouse. *Br Jr Pharmacol Chemther*, 32(2), 1968, 295.
- Cotran, Kumar, Collins, Robbins Pathologic Basis of Disease. Philadelphia: WB Saunders Company, 1998.
- Gupta M, Mazumder UK, Gomathi P, Selvan VT. Antiinflammatory evaluation of leaves of Plumeria acuminate. BMC Complementary and Alternative Medicine, 6, 2006, 36.
- Katz L, Piliero SJ. A study of adjuvant induced polyarthritis in the rat with special reference to associated immunological phenomena. *Ann. NY Acad.Sci*, 147, 1969, 515-536.
- Kavimani, S, Vetrichelvum T, Illango R *et al.* Anti-inflammatory activity of the volatile oil of *Toddalia asiatica*. *Indian J*. *Pharm. Sci*, 58, 1996, 67-70.
- Khare CP. Indian Herbal Remedies, Springer, New Delhi. 2003, 312.
- Meier R, Schuler W, Desaulles P. Zur Frage des Mechanismus der Hemmung des Bindegewebswachstumsdurch Cortisone. *Experientia*, 6, 1950, 469–471.
- Newbound BB. Chemotherapy of arthritis induced in rats by mycobacterial adjuvants. Br. J. Pharmacol. Chemother, 21, 1963, 127-136.
- OECD. OECD guidelines for testing of chemicals; Guideline 420: Acute oral toxicity: Fixed dose method. Office of Economic and Community Development, Paris. 2001.
- Swingle KF, Shideman FE. Phases of the inflammatory response to subcutaneous implantation of a cotton pellet and their modification by certain anti-inflammatory agents. *Journal of Pharmacology and Experimental Therapeutics*, 183(1), 1972, 226–234.
- Vaidya B. Some controversial drugs in Indian medicine, Chaukumba Orientalia : Varanasi , 1982, 8-15.
- Winter CA, Risley EA, Nuss GW. Carrageenin induced oedema inhind paw of the rats-an assay for anti-inflammatory drugs. *Proc.Soc. Exp. Biol. Med*, 11, 1962, 544.
- Yelin E, Cisternas MG, Pasta DJ, Trupin L, Murphy L, Helmick CG. Medical care expenditures and earnings losses of persons with arthritis and other rheumatic conditions in the United States in 1997: total and incremental estimates. *Arthritis Rheum*, 50, 2004, 2317-2326.